Economy & Culture Scrutiny Committee

Jason Curtis Head of Service Joanne Smith Partnership Manager

25 April 2023





Updating Our Values























Customers and Communities at our Heart



Ę

GLL SPORT FOUNDATION SUPPORT DEVELOPACHIEVE

KEY FOCUS GROUPS

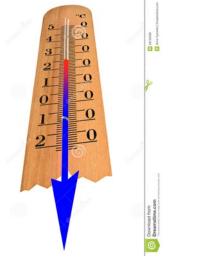
- Women & Girls
- Ethnic minority provision
- LGBT
- Children
- Young offenders
- Health
- Refugees
- Disability groups







Respecting the Planet



Ę











Tackling Health Equalities











More than a job

NHS





Pool Plant Operator







18-month development programme to make our skills and knowledge better for everyone



Better Way of Doing Business



Ę












Membership Numbers

Ę

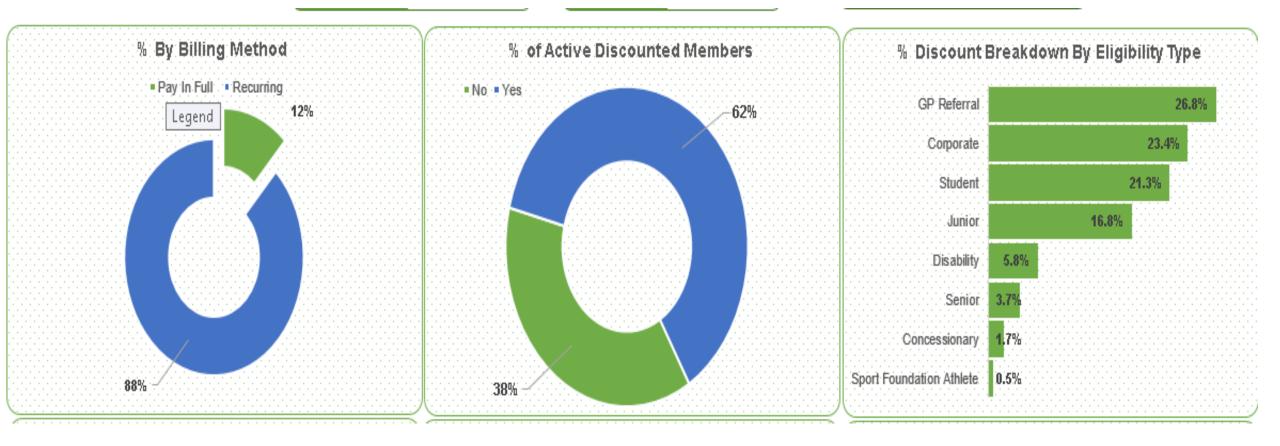
			Heads Movement Dec -	
Centre	Dec-22	Mar-23	March	% Movement
Eastern Leisure Centre	1,184	1,311	113	9.54%
Fairwater Leisure Centre	1,040	1,085	32	3.08%
Llanishen Leisure Centre	1,730	1,822	74	4.28%
Maindy Centre	1,640	1,836	161	9.82%
Penylan Library & Community Centre	298	319	18	6.04%
STAR Hub	562	599	36	6.41%
Western Leisure Centre	981	1,178	177	18.04%
Total	7,435	8,150	611	18.04%

Centre	Mar-19	2023 v 2019	2023 v 2019 %
Eastern Leisure Centre	1289	22	102%
Fairwater Leisure Centre	1340	-255	81%
Llanishen Leisure Centre	2677	-855	68%
Maindy Centre	2946	-1,110	62%
Penylan Library & Community Centre	401	-82	80%
STAR Hub	570	29	105%
Western Leisure Centre	1287	-109	92%
Total	10,510	-2,360	78%



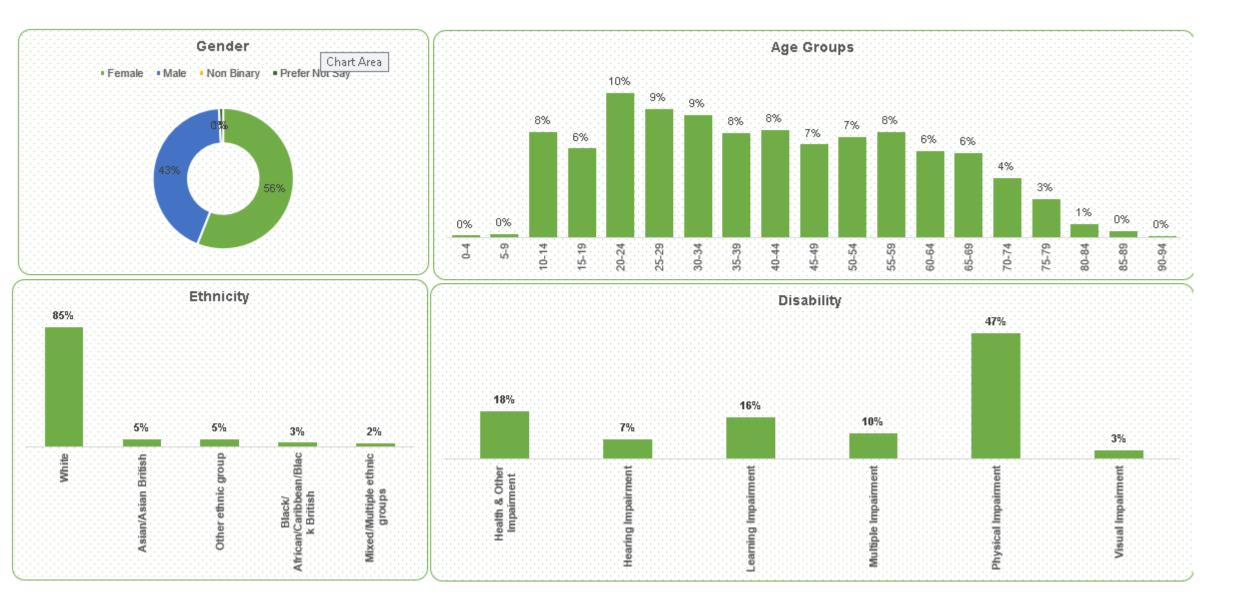
Membership Breakdown

F



Membership Breakdown

Ţ



Swim School Numbers

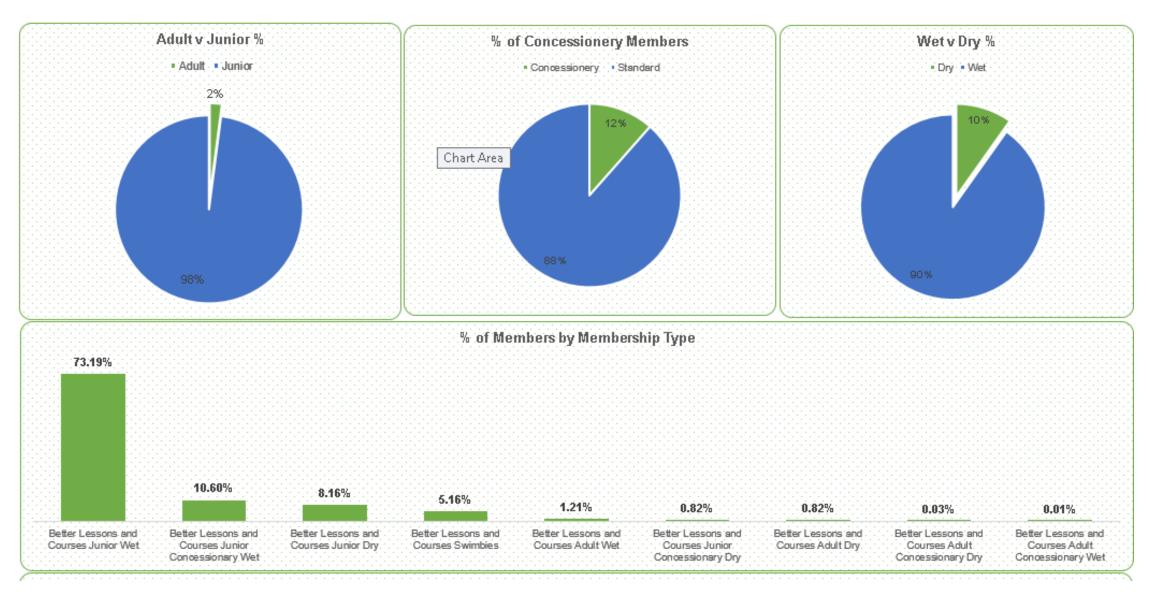
Centre	March 2019 Heads	March 2022 Heads	March 2023 Heads
Eastern Leisure Centre	418	1,091	1082
• Fairwater Leisure Centre	481	540	505
Llanishen Leisure Centre	997	1,101	1271
Maindy Leisure Centre	660	635	704
Pentwyn	880	0	0
Star Hub	285	381	413
Western Leisure Centre	666	541	588
Cardiff	4387	4,289	4563

Centre	2023 v 2019	2023 v 2019 %
Eastern Leisure Centre	664	259%
Fairwater Leisure Centre	24	105%
Llanishen Leisure Centre	274	127%
Maindy Leisure Centre	44	107%
Pentwyn	-880	0%
Star Hub	128	145%
Western Leisure Centre	-78	88%
Cardiff	176	104%



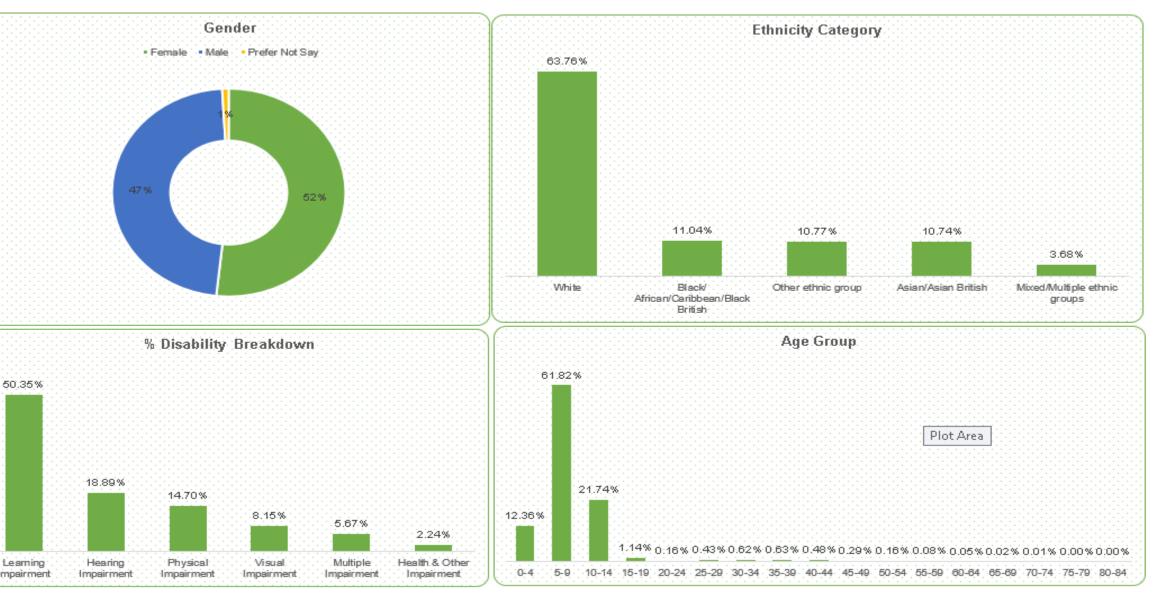
Lesson and Course Breakdown

Ē



Lesson and Course Breakdown

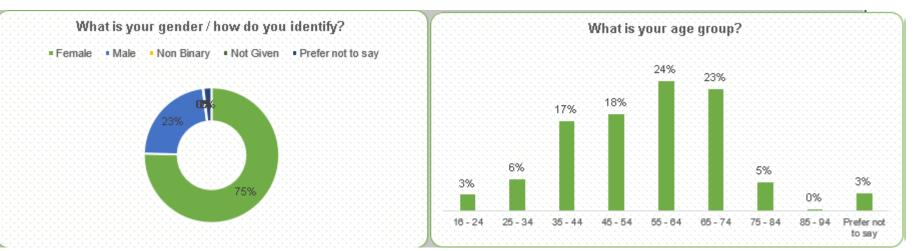
Ē

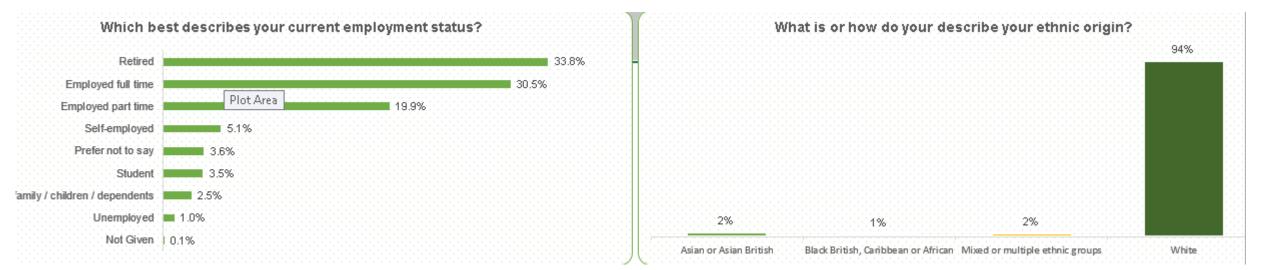




	2019/20	2020/21	2021/22	2022/23	2022 % of 2022	2023 % of 2019
Eastern	161,176	9,815	156,352	202,285	129%	126%
Fairwater	151,075	11,718	118,397	144,268	122%	95%
Llanishen	338,940	14,146	264,083	308,063	117%	91%
Maindy	235,225	20,105	197,584	235,741	119%	100%
Pentwyn	187,549	6,045	22,678	30,271	133%	16%
Penylan	41,441	664	24,448	35,497	145%	86%
Star	73,041	5,402	66,922	72,171	108%	99%
Western	169,303	4,404	109,048	156,005	143%	92%
Total	1,357,750	72,299	959,512	1,184,302	123%	87%

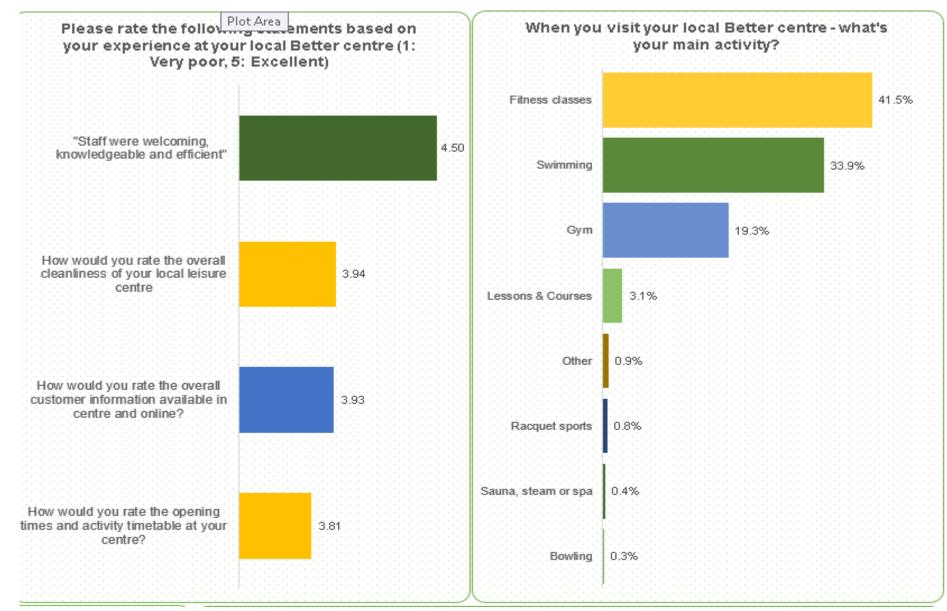
Annual User Survey 2022



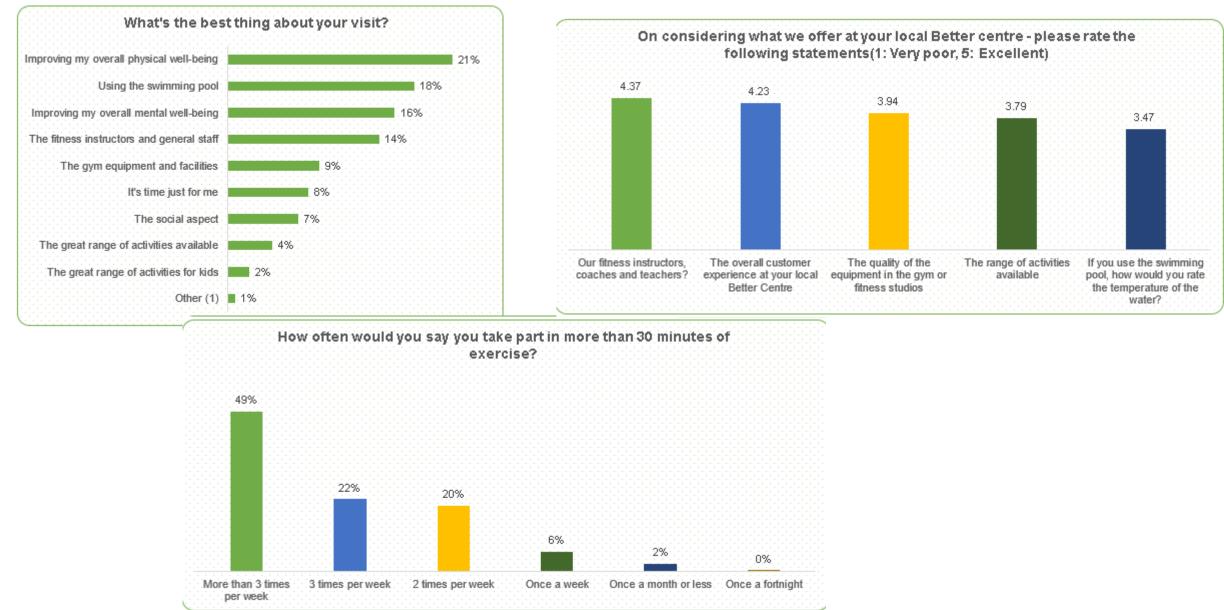


Annual User Survey 2022

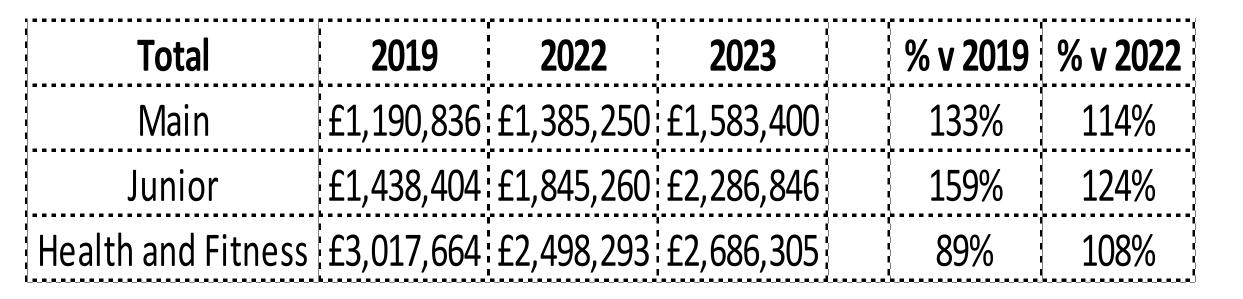
F



Annual User Survey 2022









Overall our utility costs went up a massive 72% on electricity and 164% on gas between 2019 and 2022. This meant the leisure centre's utility costs increased by a massive £564k in 2022 and we are expecting them to rise again in 2023 by a further £214k.

Cardiff	2019	2022	Variance £	Variance %
Electricity (30001)	£317,771	£547,575	£229,804	72%
Gas (30002)	£204,031	£538,731	£334,700	164%
Cardiff	2022	2023	Variance £	Variance %
Electricity (30001)	£547,575	£697,282	£149,707	27%
Gas (30002)	£538,731	£603,768	£65,037	12%

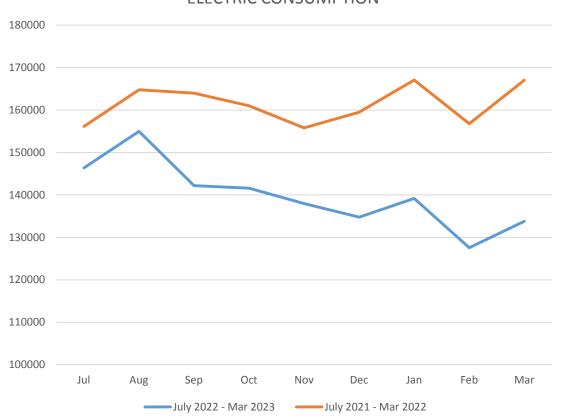
Mitigations

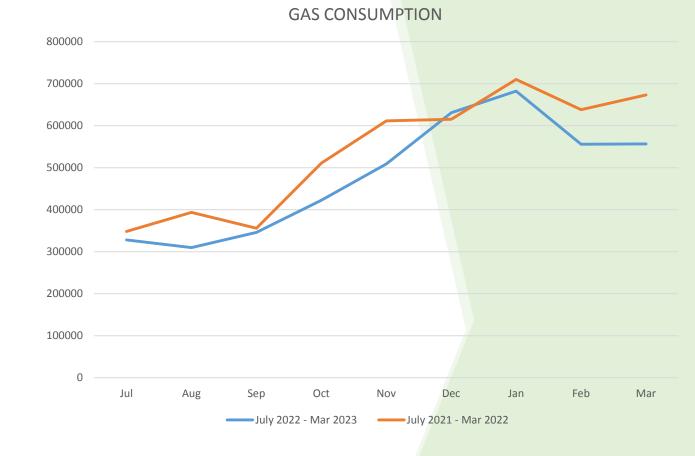
The actions taken so far to mitigate

- Main swimming pools and teaching pools temperatures have been lowered by 1c
- Poolside air temperature has been lowered by 2c
- Use of air conditioning has been scaled back significantly
- We are now using energy efficient light bulbs throughout the leisure centre
- We are using pool covers to retain the heat within the pools
- Swimming pool programmes and building opening hours have been reduced
- Energy Audits regularly completed to review consumption

Consumption

ELECTRIC CONSUMPTION





GLL So Far

	2017/2018	2018/19	2019/20	2020/21	2021/22	2022/23	2023/24	2024/25
Total Income	6,007,338	5,941,584	6,258,764	904,241	4,627,485	5,992,561	£6,428,572	£6,920,172
Total Expenditure	7,790,485	7,839,247	7,495,267	4,748,271	6,079,481	6,895,451	£6,945,451	£6,635,451
	}							
Cost of Service	{	(3,014,266))	(231,393)	(1,438,868)	(982,729)	(181,129)

- Leisure Costing Circa 4M pre GLL
- Cost of Service moved forward by 2.4m
- No Management fee so no cost to the council
- Pandemic and Energy Costs have severely affected progress to a £0 cost of service
- Next couple of years key to creating a sustainable leisure model for the long term.

Future Finances

Items to reduce deficit	Full Year Benefit	Monthly Benefit
-------------------------	-------------------	-----------------

Play Product	£72,000	£6,000
Indoor Golf Product	£200,000	£16,667
Active Reality	£18,000	£1,500
4% HF Growth	£96,000	£8,000
8% SS Growth	£105,600	£8,800
Solar Works	£180,000	£15,000
Utility Rate Drop (10%)	£130,000	£10,833

Total	£801,600	£66,800
	, i i i i i i i i i i i i i i i i i i i	,

Future Options

Capital Investment into underused areas to generate commercial products to support the standard leisure offer.



GLL





QUESTIONS ?

